

Key facts about pupil learning, teaching and school management in **Falaba District**

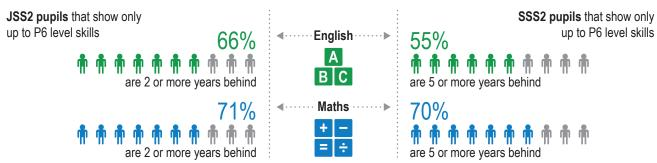


This factsheet is based on findings from the Secondary Grade Learning Assessment (2018).

Fact 1

In Falaba, learning levels of JSS2 and SSS2 pupils are low in both English and Mathematics.





Average learning levels in Falaba are lower than the national average

In Falaba, learning levels of girls are lower than that of boys.

Pupils that show only up to P6 level skills in English

JSS2 pupils 2 or more years behind

Girls 78%

Girls' skills in mathematics arer also lower than boys


Boys 57%

47%


Gender-based differences are larger in Falaba than at the national level

Fact 3

JSS pupils from wealthier households perform better than pupils from poorer households in Falaba. However, in SSS schools, learning levels of the poorer pupils are higher than the wealthier pupils.



Show only up to P6 level skills in English 2 or more years behind



Show only up to P6 level skills in English 5 or more years behind

Wealth-based
differences
amongst SSS2
pupils are more
in favour of poorer
households in
Falaba than at the
national level

Fact 4

In Falaba, a small percentage of JSS and SSS teachers are female. Most teacher characteristics in Falaba are similar to the national average statistics.

A small percentage of teachers are female

JSS

<1%



SSS

Hold Higher Teacher Certificate/ HTC (secondary) qualification

JSS



SSS

80%

Average teaching hours per day

JSS





2hrs 8mins

SSS

Fact 5

86% of JSS teachers now use printed MBSSE lesson plans in Falaba. However, 77% of these teachers find it difficult to link learning objectives to the appropriate grade level.



9 in every 10 JSS teachers use printed MBSSE lesson plans in Falaba 8 out of 10 JSS teachers that use lesson plans in Falaba are unable to link learning objectives to the appropriate

grade level



Lesson observations are conducted

Lessons are observed in

In Falaba, a smaller fraction (2 in 10) of teachers make the right links, than at the national level, where only 4 in 10 teachers are able to do so

Fact 6

A typical JSS school in Falaba has 16 pupils per teacher. The pupil-teacher ratio is much lower in SSS schools.

in every school in Falaba.

Fact 7

JSS pupil teacher ratio



SSS pupil teacher ratio

2:1

100%

of JSS schools



PTR ratio for SSS2 level is much lower in Falaba compared to the national average. However, the percentage of lesson observations is higher in Falaba than at national level

Fact 8

All schools have parent-teacher or community-teacher associations in Falaba. Most of these bodies are active, having met at-least once in the current or previous term.

Schools with PTA/CTA



100%

PTA/CTA met in current or previous term



81%

The percentage of active PTA/CTA bodies is similar in Falaba and at the national level

Contact details

For more details please contact: Diana Ofori-Owusu at +232 76803741

Any views and opinions expressed do not necessarily reflect those of UK Department for International Development (DFID) or the Sierra Leone Ministry of Basic and Senior Secondary Education (MBSSE).